



INCLINEA

INCLINEA (1)



- **Tilt Adjustment:** A handle that allows the lamp to tilt to move light onto the work surface.
- Trendy design: designed in high quality brushed steel, ideal for reception desks.
- Low visual stress after prolonged use: ideal for working, reading or studying, at home or in the office.
- ON / OFF switch: easy to access on the cord

Warranty: 2 years

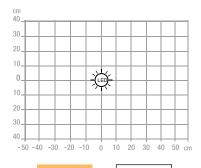
Maximum height: 65 cm / minimum height: 52 cm Materials: brushed steel base and arms / laminated fabric lampshade



End user replaceable light source (LED only)

Characteristics

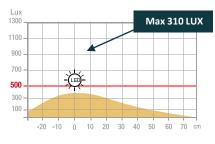
Measurement in Lux on the worktop in top view at 35 cm:



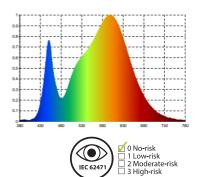
< 500 Lux

> 500 Lux

Measurement in Lux on the worktop in profile view at 35 cm:



Measurement in nanometers of the light spectrum



UNILUX

SAP no.	400032358
EAN code	3595560005536
Colors	Brushed steel
Luminous flow	915
Lux at 35cm	310
Lm/W	83
Color T° (K)	3000
CRI	84
Source Lifetime (h)	20000
Energy consumption (kWh/1000 h)	11
USB Port	No
Inductive charger	No
Net weight (kg)	3,06

OUR CSR COMMITMENTS

- All our lighting are 100% repairable thus limiting planned 1. obsolescence.
- Reduce our carbon footprint through our ECO-DESIGN 2. THINKING approach.
- Contribute to the preservation of the planet's natural resources 3. by promoting the use of recycled materials.
- Optimize our packaging to control our transport costs. 4.
- Highlight the talent of our employees by ensuring social 5. equality.

OUR EXPERTISE _____

1-Why use auxiliary lighting?

We are regularly subjected to constant artificial lighting in the office, which takes no account of our biological rhythms. Poor lighting quality can cause headaches, sleep disorders and loss of concentration. According to a recent study, only 34% of offices achieve the level of illumination of 500 lux recommended by Occupational Medicine in accordance with DIN EN 12464-1*.

2-How to light your workspace?

- Position the lamp head at least 35 cm above the worktop. work surface.

- Place the lamp on the opposite side to the hand that is holding the mouse or writing.

- Use lamps with asymmetrical lighting to reduce eyestrain, which can lead to eye irritation, headaches, loss of concentration, reduced productivity, etc.

- Position the lamp so that it is easy to adjust and so that the light is in the right place.

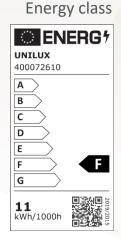
- Avoid reflections from shiny surfaces.

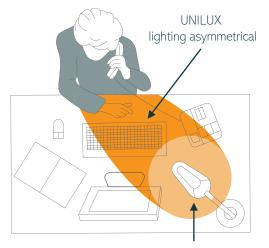
- Limit direct glare from bright light in the field of vision and indirect glare from bright light in the field of vision. in the field of vision and indirect glare from the reflection of light from the reflection of light in the field of vision, on a work surface walls or objects.

OUR CERTIFICATIONS

Unilux is committed to an eco-responsible approach and ensures that its products respect this commitment. Indeed, we are very concerned about current environmental issues and we aspire to respond as best as possible to the concerns of our consumers on this subject. Sustainable development is at the heart of our strategy and we act for the environment. You will find below the different certifications that Unilux has and that prove its environmental commitment.





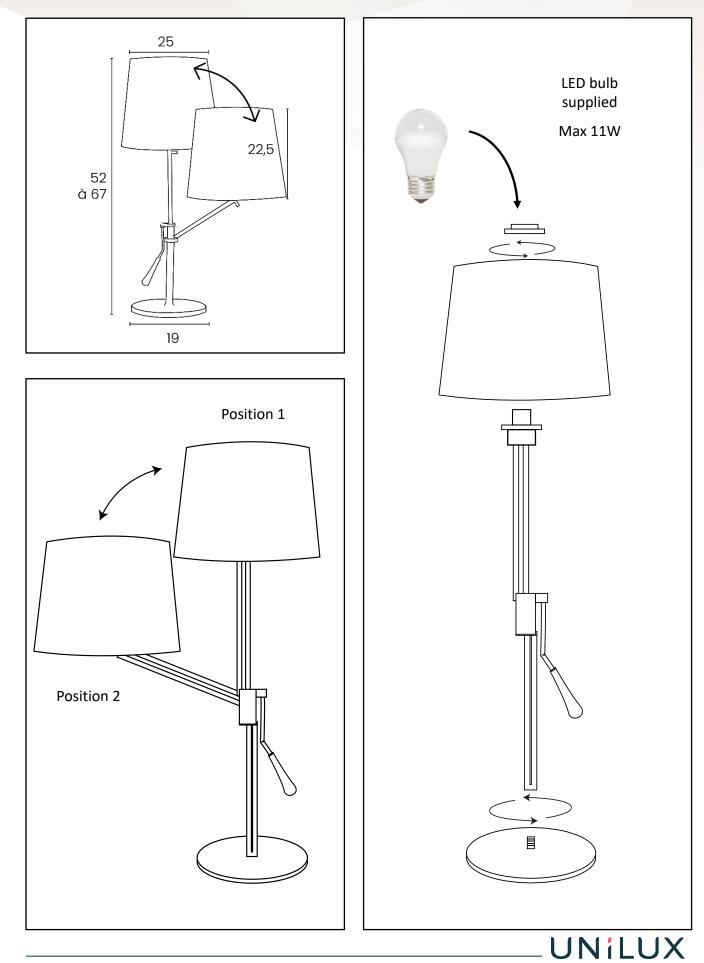


symmetrical



Standard lighting

USER GUIDE



30 products available on pCon Planner

You will be able to obtain data on many UNILUX or OFML standard products and integrate them quickly and easily into 3D space layouts via pCon.

Download on our E-shop

ρ Con

Always available: photos in HD, data sheets, instruction manual, repairability instructions for all our products.

Do you have any questions?

Our after-sales service is always at your disposal Tèl: +33 1 81 86 06 03 E-mail: contact.unilux@hamelinbrands.com

UNILUX